



# SEATING SOLUTIONS BROCHURE

**Complete Storage & Workspace Solutions** 




# ENJOY MAXIMUM ERGONOMIC COMFORT AND SUPPORT WITH VIDMAR® AND LISTA® INDUSTRIAL SEATING.

Wouldn't it be great if there was a seating line that provided exceptional comfort, functionality, and durability for optimum performance and productivity?

#### INTRODUCING OUR NEW STORAGE SOLUTIONS INDUSTRIAL SEATING LINE.

When it comes to storage components, Vidmar® and Lista® pack a tough punch. Our new industrial seating line combines down-and-dirty ruggedness with hour-after-hour support for ergonomic comfort that's built to last. Our range of seating solutions are the perfect complement to any existing storage system, job task, and application.

# WELCOME TO THE NEW ERA OF WORKPLACE SEATING SOLUTIONS.



#### **HOW TO ORDER**

#### **How to order seating solutions**

- 1. Select base chair seating option.
- 2. Find part number based on description.

See chart below.

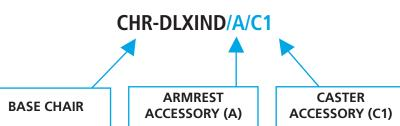
3. Select Accessories

Armrest Accessory = A Hard Floor Caster Accessory = C1 Carpet Caster Accessory = C2 Both Accessories = A/C1 or C2

**EXAMPLE:** to order a Deluxe Industrial Chair with both armrests and hard floor casters, the part number would be **CHR-DLXIND/A/C1**.

NOTE: All chairs come standard in black unless otherwise shown.

# SEATING ACCESSORIES Casters Arms \* Casters available in both hard floor or carpet option pending chair. \* Armrests to be purchased separately unless otherwise noted.





#### **DELUXE INDUSTRIAL CHAIR**

Feature: 300lb. Seating capacity exceeds testing required.

Benefit: Designed for multiple shift use.

Feature: Patented seat height adjustment – no tools needed.

Benefit: Wide range task height adjusts from 20" - 37" from desk to counter.

**Feature:** Molded polyurethane seat and backrests.

**Benefit:** Inhibits punctures, tears and moisture absorption.

**Feature:** Ergonomic features promote increased productivity in the workplace.

Benefit: Promotes better circulation, helps reduce jarring to spinal vertebrae and helps

relieve tension.

**Feature:** Multi-level steel footrest – non marking glides.

Benefit: Secure stability at max heights.

Accessories: Armrests, Casters

Main Part #	Armrest Accessories	Caster Accessories	All Accessories	
CHR-DLXIND	CHR-DLXIND CHR-DLXIND/A		CHR-DLXIND/A/C1	



Height Range: 20" - 37" Seat Dimensions: 18 1/2" x 18 1/2" Back Dimensions: 15 1/2" x 15 1/2"



Height Range: 22" - 32" Seat Dimensions: 18 1/2" x 18 1/2" Back Dimensions: 15 1/2" x 15 1/2"

#### **PRODUCTION CHAIR**

**Feature: 300lb.** Seating capacity exceeds testing required.

Benefit: Designed for multiple shift use

Feature: Single lever seat height adjustment.

**Benefit:** Wide range task height adjusts from 22" – 32".

Feature: Molded polyurethane seat and backrests.

**Benefit:** Inhibits punctures, tears and the moisture absorption.

Feature: Ergonomic components and design.

Benefit: Promotes better circulation, helps reduce jarring to spinal vertebrae and

helps relieve tension.

Feature: 5-Star steel base including non marking glides.

Benefit: Secure stability at max heights.

Accessories: Armrests, Casters

Main Part #	Armrest Accessories	Caster Accessories	All Accessories
CHR-PRODN	CHR-PRODN/A	CHR-PRODN/C1	CHR-PRODN/A/C1



#### **ASSEMBLY CHAIR**

Feature: 250lb. Seating Capacity exceeds testing required.

Benefit: Meets ANSI/BIFMA testing requirements.

**Feature:** Easy to move in workplace with ergonomic grip in the back.

Benefit: Flexibility in workspace.

Feature: Single lever seat height adjustment.

Benefit: Wide range task height adjusts from 22" – 32".

Feature: Molded polyurethane seat and backrests.

Benefit: Inhibits punctures, tears and moisture absorption.

**Feature:** Ergonomic components and design.

Benefit: Promotes better circulation, helps reduce jarring to spinal vertebrae and helps

relieve tension.

Accessories: Armrests, Casters

Main Part #	Armrest Accessories	Caster Accessories	All Accessories	
CHR-WB	CHR-WB/A	CHR-WB/C1	HR-WB/A/C1	



Height Range: 22" - 32" Seat Dimensions: 18 1/2" x 16 1/2" Back Dimensions: 17" x 12"



Height Range: 19" - 22" Seat Dimensions: 22" x 20" Back Dimensions: 21" x 20"

#### **OFFICE/PRODUCTION CHAIR**

Feature: 500 lb. Seating capacity (with purchase of caster accessory below)

exceeds testing required.

**Benefit:** Designed for Big & Tall applications.

**Feature:** Single lever seat height adjustment.

**Benefit:** Wide range task height adjusts from 19" – 22". **Feature:** Extra firm molded seat foam with 22"W seat. **Benefit:** Long lasting comfort that fits the "Plus" user.

Feature: Heavy-duty seat control with limited back tilt.

Benefit: Provides secure and stable comfort.

Feature: Large heavy-duty nylon base with 2" carpet casters.

Benefit: Exceeds BIFMA tip tests.

**Accessories:** Casters

\*Automatically comes with arms.

Main Part #	Armrest Accessories	Caster Accessories	All Accessories	
CHR-PRODN-T	N/A	CHR-PRODN-T/C1	N/A	



#### **TROLLEY**

Feature: Molded 13" Diameter Polyurethane Seat.

**Benefit:** Inhibits punctures, tears and moisture absorption.

Feature: "Anywhere Release" Round ring seat control.

**Benefit:** Easy seat adjustment no lever needed.

Feature: Stamped Steel 18" Diameter x 1.8" Deep Tray Base With (2) Locking Casters.


Benefit: Designed for rugged environments and uneven floors.

Feature: 2-part removable tray for small parts and tools.

**Benefit:** Convenient storage for easy access while in workspace.

Accessories: No accessory items for this line.

Main Part #	Armrest Accessories	Caster Accessories	All Accessories
STL-TROLLEY	N/A	N/A	N/A



Height Range: 15 1/2" - 20 1/2" Seat Dimensions: 13" Dia.



Height Range: 19" - 27" Seat Dimensions: 13" Dia.

#### **MULTI-PURPOSE STOOL**

Feature: Molded 13" Diameter Polyurethane Seat.
Benefit: Inhibits punctures, tears and moisture absorption.
Feature: "Anywhere Release" Round ring seat control.
Benefit: Easy seat adjustment, no lever needed.

**Feature:** 5-Star nylon base with single wheel industrial casters. **Benefit:** Designed for rugged environments and uneven floors.

Feature: Seat height range: 19" - 27".

Benefit: Versatile use stool at a desk or workbench.

**Accessories:** Casters

Main Part #	Armrest Accessories Caster Accessories		All Accessories
STL-MPURP	N/A	STL-MPURP/C1	N/A



#### **DELUXE ESD CHAIR**

Feature: Closed loop ESD components designed to discharge into

grounded floor.

Benefit: No drag chain needed which can fall off in a shift.

Feature: Multifunction control including seat tilt.

**Benefit:** Designed to promote proper ergonomics when leaning forward.

**Feature:** Chrome-plated steel base with 5 non-marking glides. **Benefit:** Stable at high heights and won't damage coated floors.

**Feature:** Seat height range: 22" – 30". **Benefit:** Meets most workbench heights.

Feature: Adjustable T-Pad ESD armrests.

Benefit: Improves worker comfort and reduces strain by providing ergonomic

arm support.

**Accessories:** Casters

Main Part #	Armrest Accessories	Caster Accessories	All Accessories
CHR-WB-ESDDLX	N/A	CHR-WB-ESDDLX/C1	N/A



Height Range: 22" - 30" Seat Dimensions: 18 1/2" x 18 1/2" Back Dimensions: 16 1/2" x 15 1/2



Height Range: 22" - 30" Seat Dimensions: 18 1/2" x 18 1/2 Back Dimensions: 16 1/2" x 15 1/2

#### **ESD WORKBENCH**

**Feature:** Closed loop ESD components designed to discharge into grounded floor.

Benefit: No drag chain needed which can fall off in a shift.

Feature: Multifunction control including seat tilt.

Benefit: Designed to promote proper ergonomics when leaning forward.

**Feature:** Chrome-plated steel base with 5 non-marking glides. **Benefit:** Stable at high heights and won't damage coated floors.

**Feature:** Seat height range: 22" – 30". **Benefit:** Meets most workbench heights.

Accessories: Casters

Main Part #	Tain Part # Armrest Accessories Caster Accessories		All Accessories
CHR-WB-ESD	N/A	CHR-WB-ESD/C1	N/A



#### **SIT STAND STOOL**

Feature: Ergonomically designed "U-Handle".

Benefit: Base is in back of user to help prevent tripping

**Feature:** 22" – 32" Easy to adjust Seat Height with gravity seat locking system. **Benefit:** Positions worker at the appropriate height while seat locks automatically.

**Feature:** Molded polyurethane seat.

Benefit: Inhibits punctures, tears and the absorption of moisture.

Feature: Easy to adjust seat control.

Benefit: Seat release for height and handle release for tilt.

Feature: Seat rotates left and right with memory return to the 12 o'clock position.

**Benefit:** Helps prevent slipping off Sit Stand. **Accessories:** *No accessory items for this line.* 

Main Part #	Armrest Accessories Caster Accessories		All Accessories
STL-SITSTAND	N/A	N/A	N/A



Height Range: 24"-34" Seat Dimensions: 14" x 8"



Height Range: 24" - 34" Seat Dimensions: 13" x 19" Back Dimensions: 10 3/4" x 15.3/4"

#### **SIT-STAND CHAIR**

**Feature:** 24" – 34" Easy-to-adjust Seat Height with single pneumatic lever. **Benefit:** Positions worker at the appropriate height for most applications.

Feature: Inclined lift suspension.

Benefit: Positions worker forward while sitting.

Feature: Adjustable backrest.

**Benefit:** Provides proper ergonomic positioning.

Feature: Easy-to-adjust seat control.

Benefit: Seat release for height and handle release for tilt.

Feature: Casters built into base.

**Benefit:** Easy to position sit stand in active work cells.

Accessories: No accessory items for this line.

Main Part #	Armrest Accessories	Caster Accessories	All Accessories
STL-SITSTAND-B	N/A	N/A	N/A



#### **WORKBENCH CHAIR-UPHOLSTERED**

#### **HIGH-BACK WITH ARMS**



High-back Back Dimensions: 18 1/2" x 21 1/4" **Feature:** Heavy-duty construction Seat capacity of 300 lb.

Benefit: Designed for multiple shifts.

Feature: 21" – 28 1/2" easy-to-adjust seat height with single

pneumatic lever.

Benefit: Positions worker for most workbench applications.

Feature: Adjustable 18" Footring.

**Benefit:** Ergonomic positioning for foot support.

Feature: Options for Mid and Hi Backrest.

Benefit: Provides comfort for different-sized users.

**Feature:** Options for simple or deluxe seat mechanisms.

Benefit: Simple height adjustments to seat tilt.

**Feature:** Options for armrests.

**Benefit:** Designed to provide arm support during assembly.

Accessories: Arms

Materials: Mid-Back chairs available in both fabric and vinyl.

Deluxe seating option shown here.

Casters not included, must order as an accessory.

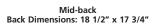


**MID-BACK** 

**MID-BACK WITH ARMS** 

**HIGH-BACK** 







Mid-back with Arms Back Dimensions: 18 1/2" x 17 3/4"



High-back Back Dimensions: 18 1/2" x 21 1/4"

Workbench Chair Type	Main Part #	Armrest Accessories	Caster Accessories 1	Caster Accessories 2	Arm/Caster Combo Accessories 1	Arm/Caster Combo Accessories 2
Mid-Back	CHR-WB-MB	CHR-WB-MB/A	CHR-WB-MB/C1	CHR-WB-MB/C2	CHR-WB-MB/A/C1	CHR-WB-MB/A/C2
High-Back	CHR-WB-HB	CHR-WB-HB/A	CHR-WB-HB/C1	CHR-WB-HB/C2	CHR-WB-HB/A/C1	CHR-WB-HB/A/C2
Mid-Back Deluxe	CHR-WB-MBDLX	CHR-WB-MBDLX/A	CHR-WB-MBDLX/C1	CHR-WB-MBDLX/C2	CHR-WB-MBDLX/A/C1	CHR-WB-MBDLX/A/C2
High-Back Deluxe	CHR-WB-HBDLX	CHR-WB-HBDLX/A	CHR-WB-HBDLX/C1	CHR-WB-HBDLX/C2	CHR-WB-HBDLX/A/C1	CHR-WB-HB/A/C2
Mid-Back Vinyl	CHR-WB-VMB	CHR-WB-VMB/A	CHR-WB-VMB/C1	CHR-WB-VMB/C2	CHR-WB-VMB/A/C1	CHR-WB-VMB/A/C2



#### **LAB CHAIR**

Feature: Antimicrobial vinyl seat and back.

Benefit: Suppresses the growth of microorganisms and limits the transmission of

harmful microbes.

Feature: Larger seat and back provides more comfort.

Benefit: Designed for sitting for long periods.

Feature: Seat height range: 21" - 28".

Benefit: Meets most workbench and counter applications.

Feature: Ergonomic features include 16" adjustable footring and T-Pad armrest.

**Benefit:** Promotes proper ergonomic positioning for end-user.

Feature: 5-Star chrome base and twin-hooded casters.

Benefit: Secure stability at high heights and easy mobility in the workspace.

Accessories: No accessory items for this line.

Main Part #	Armrest Accessories	Caster Accessories	All Accessories
CHR-WKBNCH-LAB	CHR-WKBNCH-LAB N/A		N/A



Height Range: 21" - 28" Seat Dimensions: 18" x 16 1/2 Back Dimensions: 17" x 15"

#### **LAB STOOL**

Feature: Antimicrobial vinyl seat and back.

Benefit: Suppresses the growth of microorganisms and limits the transmission of

harmful microbes.

Feature: 3.5" thick vinyl seat with dual bar backrest.

**Benefit:** Designed for sitting for long periods.

**Feature:** Seat height range: 17" – 22". **Benefit:** Meets most desk applications.

**Feature:** 5-Star chrome base and twin-hooded casters. **Benefit:** Secure stability and mobility in the workspace.

Feature: Vinyl and chrome components designed for lab environments.

Benefit: Easy to wipe down.

Accessories: No accessory items for this line.

Main Part #	Armrest Accessories	Caster Accessories	All Accessories
STL-SITBACK-LAB	N/A	N/A	N/A



Height Range: 17" - 22" Seat Dimensions: 14" Round Back Dimensions: 12" x 6"



#### **ROUND RING CONTROL LAB STOOL**

Feature: Antimicrobial vinyl seat.

Benefit: Suppresses the growth of microorganisms and limits the transmission of

harmful microbes.

Feature: 3.5" thick vinyl seat.

**Benefit:** Designed for sitting for long periods.

**Feature:** "Anywhere Release" Round ring seat control.

Benefit: Easy seat adjustment, no lever needed.

**Feature:** 5-Star chrome base and twin-hooded casters. **Benefit:** Secure stability and mobility in the workspace.

Feature: Vinyl and chrome components designed for lab environments.

Benefit: Easy to wipe down.

Accessories: No accessory items for this line.

Main Part #	Armrest Accessories	Caster Accessories	All Accessories
STL-RNDRING-LAB	N/A	N/A	N/A



Height Range: 18" - 24" Seat Dimensions: 14" Round Back Dimensions: NA

#### **LAB SIT STAND**

Feature: Antimicrobial vinyl seat.

Benefit: Suppresses the growth of microorganisms and limits the transmission of

harmful microbes.

**Feature:** 26" – 35" Easy to adjust Seat Height with single pneumatic lever. **Benefit:** Positions worker at the appropriate height for most applications.

Feature: Inclined lift suspension.

**Benefit:** Positions worker forward while sitting.

Feature: Lab/healthcare solution for active workspace.

**Benefit:** Designed with ergonomic features.

Feature: Casters built into base.

**Benefit:** Easy to position sit-stand in active work cells.

Accessories: No accessory items for this line.

Main Part #	Armrest Accessories	Caster Accessories	All Accessories
STL-SITSTAND-LAB	N/A	N/A	N/A



Height Range: 26" - 35" Seat Dimensions: 12 3/4" x 3.5" Back Dimensions: NA



**Smart Versatile Storage.** 

www.vidmar.com

11 Grammes Road, Allentown, PA 18103 USA/Canada: 800-523-9462



**Making Workspace Work.** 

www.Listaintl.com

106 Lowland Street, Holliston, MA 01746-2094 USA/Canada: 800-722-3020

StanleyBlack&Decker

